

# Takeone® PDS

Pre-Designed Solutions for Aseptic Sampling

Simplifying Progress

SVISCIS

# Table of Contents

Click on a headline to go to the selected page

# Digital Selection Map

Select your process step with the desired connection-type

			<b>25 mm Ingold<sup>®</sup> Port</b> (up to 3 independent sampling lines)
Product Information Select & Go	3	Media   Buffer Preparation	<b>1.5" Sanitary Tank Mount</b> (up to 5 independent sampling lines)
Containers for All Sampling Applications Product Selection	5 6		<b>2" Sanitary Tank Mount</b> (up to 9 independent sampling lines)
		Cell Culture	<b>25 mm Ingold<sup>®</sup> Port</b> (up to 3 independent sampling lines)
<b>Takeone® pre-designed solutions for</b> Media   Buffer Preparation	7	Downstream	1.5" Sanitary Tank Mount (up to 5 independent sampling lines)
Cell Culture   Downstream Intermediates Drug Substance Purification	, 11 17	Intermediates	<b>2″ Sanitary Tank Mount</b> (up to 9 independent sampling lines)
Drug Product Formulation	21		
			<b>25 mm Ingold® Port</b> (up to 3 independent sampling lines)
Reliable Performance Backed by Precise Manufacturing Controls Technical Data	25 26	Drug Substance Purification	1.5" Sanitary Tank Mount (up to 5 independent sampling lines)
Ordering Information	27		<b>2" Sanitary Tank Mount</b> (up to 9 independent sampling lines)
			<b>25 mm Ingold<sup>®</sup> Port</b> (up to 3 independent sampling lines)
		Drug Product Formulation	1.5" Sanitary Tank Mount (up to 5 independent sampling lines)
			<b>2″ Sanitary Tank Mount</b> (up to 9 independent sampling lines)

### **Product Information**

Not all samples are equal – categorization of a sampling plan by assay type reduces costs, improves sampling results and optimizes capacity of the sampling solution.

This guide will help you select the optimal Takeone<sup>®</sup> configuration for your process and applications.

Takeone® PDS has been engineered to take perfectly representative samples giving exact results with no risk of false-positives for each process step, thanks to its pre-assembled, sterile and closed design. It collects process fluids for analysis while protecting the process fluid from adventitious agents.

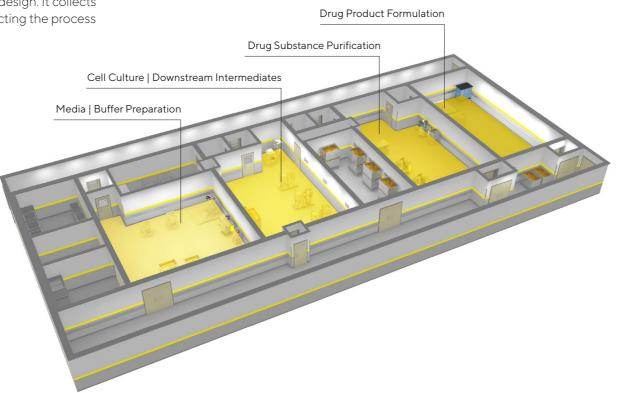
#### Microbiological Assays

Bioburden monitoring is required at every process step to demonstrate process control. Loss of sterility, detection of nonhost organisms or high level of bioburden are causes for batch rejection.

Monitoring for endotoxin drug substance purification and drug product formulation process steps ensures compliance to endotoxin limits for final drug product as set by regulatory agencies.

#### Process Monitoring Assays

Successful drug production requires that critical parameters are met. Attributes include; Cell viability | density, osmolality, immunoglobulin, nutrients, conductivity, pH, gas analysis.



# Select & Go

#### Simply Select, and Go - Takeone<sup>®</sup> is easy to use:







1. Install Takeone® 2. Sample aseptic sampling

3 Disconnect

4. Remove & dispose

#### Efficient Sampling with Takeone®

#### Ready-To-Use

device

Bypass parts washing, equipment prep and assembly with Takeone<sup>®</sup> and break the bottlenecks of your processes. The device is delivered fully assembled, in individual packs, gamma sterilized and ready for immediate use.

#### Rest Asssured with Reliable Performance Batch-to-batch

Sample and product integrity is preserved. The unique design of Takeone® integrates a silicone diaphragm bonded to each individual cannula, and molded septa to the face plate. This provides an aseptic chamber to ensure a closed fluid pathway with no risks of leakage. In addition, all individual sampling lines have been 100% leak tested.

#### **Cross-Section Before, During and After Actuation**



Before and After Actuation

During Actuation

#### Sample Securely

All Takeone® faceplates are made of 316L stainless steel to guarantee full compatibility with your tank mount. The device has been validated to pass 10 SIP cycles.

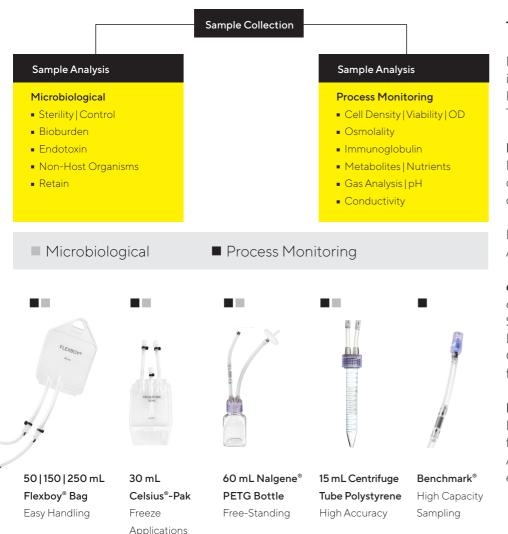
#### Quick, and Easy Disconnect

Each Takeone® sampling line assembly includes a Quickseal® aseptic disconnect. Once the sample has been collected, operators easily cut the aluminum collar with a light and portable hand-held cutting tool. This aseptically seals the tubing while disconnecting the sampling container. Quickseal<sup>®</sup> patented technology protects the sample and process vessel from contamination. A Quickseal® silicone protective cap then shields the cut collar.





# Containers for All Sampling Applications



#### Takeone® meets all Process Steps and Sampling Application Requirements

Microbiological samples must be collected into an aseptically closed container in order to protect against false positive results or adventitious agents. Process Monitoring samples are analyzed in an open, non-aseptic environment. They do not need to be collected into an aseptically closed container.

#### Flexboy<sup>®</sup> Bags & Celsius<sup>®</sup>-Pak Bags

Flexboy<sup>®</sup> bags and Celsius<sup>®</sup>-Pak Bags have a luer-activated access site on the outlet for easy fluid transfer. Samples collected are suitable for microbiological or process monitoring samples.

Flexboy<sup>®</sup> sampling lines feature one, two or five bags per sampling line. An easy to use stopcock valve directs fluid flow on manifold sampling lines.

#### 60 mL PETG Bottles & 15 mL Centrifuge Tubes

60 mL bottles and 15 mL tubes include the secure Mycap® bottle closure. Samples collected are suitable for microbiological or process monitoring samples. Bottles and tubes have graduations for accurate volume control. The 15 mL Centrifuge tubes are marked at every 0.5 mL for high precision. A Minisart® air vent filter allows fluid flow into the container.

#### Benchmark® for Needle-free Syringes

Benchmark® features a luer-activated access site. Samples collected are suitable for process monitoring samples. This solution is ideal for high capacity sampling. A single Benchmark® line may be used to collect 20 samples, including 1 purge for each sample.

Nalgene® is a registered trademark of Nalge Nunc.

### **Product Selection**

Choose from our standard designs, evaluated for our customers based on their needs. In 3 simple steps, identify your ideal pre-designed solution for aseptic sampling:

#### 1. Start by selecting your process step



- Microbiological Assay control for bioburden, endotoxin and sterility
- Process Monitoring for correct balance & concentrations

Cell Culture | Downstream Intermediates



- Microbiological Assay for non-host organisms to ensure axenic culture
- Process Monitoring for cell count, viability, density, nutrient, gas

Drug Substance Purification



- Microbiological Assay for bioburden, endotoxins and sterility test
- Especially prior to and at conclusion of filtration, chromatography & UF|DF process steps

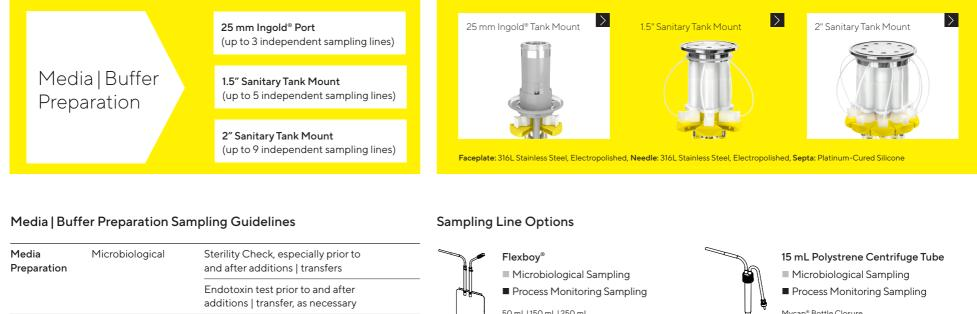
Drug Product Formulation



• Microbiological Assay for bioburden and endotoxin prior to filtration to ensure levels are within regulatory limits

### Media | Buffer Preparation

#### 2. Identify fitting size for the sampling site



Process Monitoring pH, Concentration, critical process parameters Buffer Sterility Check, especially prior to Microbiological Preparation and after additions | transfers Endotoxin test prior to and after additions | transfer, as necessary Process Monitoring Concentrations, Titration, pH, conductivity, critical process parameters



#### Benchmark<sup>®</sup>

Process Monitoring Sampling

Luer-Activated Access Tubing with Ouickseal® Up to 20 process monitoring samples

Mycap<sup>®</sup> Bottle Closure 25 mm Minisart® Vent Filter Tubing with Quickseal® Ideal for Endotoxin or Accurate Volume Sampling



#### Celsius<sup>®</sup>-Pak

Microbiological Sampling

Process Monitoring Sampling

30 mL Luer-fitting on Outlet C-Flex® Tubing with Quickseal® Freeze Applications

C-Flex® is a registered trademark of Saint-Gobain Performance Plastics Corporation. Ingold® is a registered trademark of Mettler-Toledo

### Media | Buffer Preparation

3. Determine the maximum number of microbiological & process monitoring samples

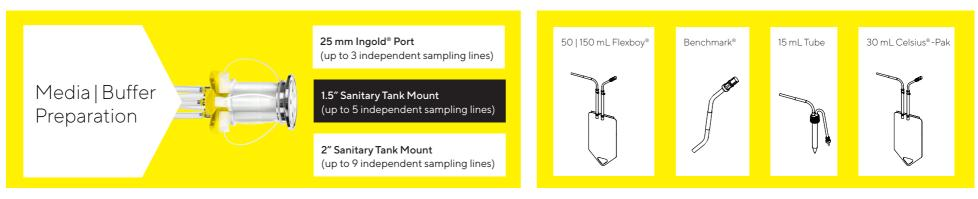


#### Ordering Information

Tubing Features	Total Sampling Capacity	(of which) Micro-biological Monitoring	Catalog Number Silicone	Catalog Number TPE	Qty Sample Lines	50 mL Flexboy® Bag	Benchmark <sup>®</sup>
¼″ ID × ¼″ OD Length - 6″ Quickseal® at 3″	22	2	INGP03PPDS0090	INGP03CPDS0089	3	2	1

### Media | Buffer Preparation

#### 3. Determine the maximum number of microbiological & process monitoring samples



#### Ordering Information

Tubing Features	Total Sampling Capacity	(of which) Micro-biological Monitoring	Catalog Number Silicone	Catalog Number TPE	Qty Sample Lines	30 mL Celsius®-Pak	50 mL Flexboy® Bag	150 mL Flexboy® Bag	Benchmark <sup>®</sup>	15 mL Centrifuge Tube
	5	5	24TC05PPDS0029	24TC05CPDS0015	5	-	5	-	-	-
½″ ID × ¼″ OD	5	5	24TC05PPDS0086	-	5	-	_	5	-	-
Length - 6″ Quickseal® at 3″	22	2	24TC03PPDS0002	24TC03CPDS0001	3	-	2	-	1	-
	23	3	-	24TC05CPDS0106	5	1	_	2	1	1

### Media | Buffer Preparation

#### 3. Determine the maximum number of microbiological & process monitoring samples



#### Ordering Information

Tubing Features	Total Sampling Capacity	(of which) Micro-biological Monitoring	Catalog Number Silicone	Catalog Number TPE	Qty Sample Lines	50 mL Flexboy® Bag	150 mL Flexboy® Bag	250 mL Flexboy® Bag	Benchmark <sup>®</sup>
⅓″ ID × ¼″ OD	5	5	32TC05PPDS0043	32TC05CPDS0039	5	5	-	-	-
Length – 6″	7	7	32TC07PPDS0088	-	7	-	7	-	-
Quickseal® at 3″	28	8	32TC09PPDS0058	32TC09CPDS0048	9	-	-	8	1

Ideal for Endotoxin or Accurate Volume Sampling

Process Monitoring Sampling

Up to 20 process monitoring samples

**Benchmark**<sup>®</sup>

Luer-Activated Access

Tubing with Quickseal®

#### Takeone® Pre-Designed Solutions

### Cell Culture | Downstream Intermediates

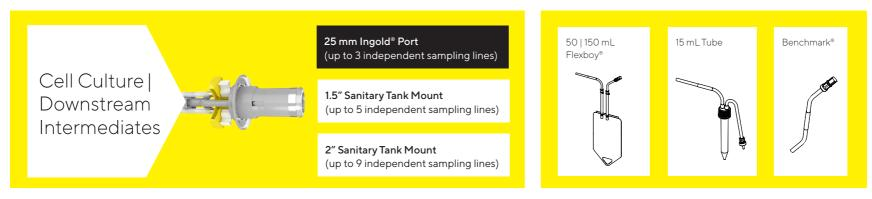
#### 2. Identify fitting size for the sampling site

Dow	Culture  nstream mediates	25 mm Ingold® Port (up to 3 independent sampling lines) 1.5" Sanitary Tank Mount (up to 5 independent sampling lines) 2" Sanitary Tank Mount (up to 9 independent sampling lines)		ngold® Tank Mount	1.5" Sanitary Tank M		2" Sanitary Tank Mount
Cell Culture	e   Cell Harvest Sam	pling Guidelines	Sampling L	ine Options			
Cell Culture	Microbiological	Sterility   Non-Host Organism Check Pre   Post Inoculation & Additions Batch Conclusion		Flexboy® ■ Microbiological Samplin ■ Process Monitoring Sam	•		<b>Celsius<sup>®</sup>-Pak</b> I Microbiological Sampling I Process Monitoring Sampling
Cell Culture	Microbiological Process Monitoring	Pre   Post Inoculation & Additions Batch Conclusion Endotoxin as necessary Cell Count   Viability   Density,	-	Microbiological Samplin	•		Microbiological Sampling
		Pre   Post Inoculation & Additions Batch Conclusion Endotoxin as necessary		Microbiological Samplin Process Monitoring Sam 50 mL 150 mL 250 mL _uer-Activated Access on Outlet Tubing with Quickseal® 2×50 mL Flexboy® Microbiological Sampline	pling	30 LL C Fr	I Microbiological Sampling I Process Monitoring Sampling O mL uer-fitting on Outlet -Flex® Tubing with Quickseal® reeze applications
Cell Culture	Process Monitoring	Pre   Post Inoculation & Additions Batch Conclusion Endotoxin as necessary Cell Count   Viability   Density, critical process parameters Sterility   Non-Host Organism Check		Microbiological Samplin Process Monitoring Sam 50 mL   150 mL   250 mL Luer-Activated Access on Outlet Tubing with Quickseal® 2 × 50 mL Flexboy®	pling g pling	30 LL C Fr	I Microbiological Sampling I Process Monitoring Sampling O mL uer-fitting on Outlet -Flex® Tubing with Quickseal® reeze applications

C-Flex® is a registered trademark of Saint-Gobain Performance Plastics Corporation. Ingold $^{\circ}$  is a registered trademark of Mettler-Toledo.

### Cell Culture | Downstream Intermediates

#### 3. Determine the maximum number of microbiological & process monitoring samples



#### Ordering Information

Tubing Features	Total Sampling Capacity	(of which) Micro-biological Monitoring	Catalog Number Silicone	Catalog Number TPE	Qty Sample Lines	50 mL Flexboy® Bag	150 mL Flexboy® Bag	Benchmark <sup>®</sup>	15 mL Centrifuge Tube
1/8" ID × 1/4" OD	3	3	-	INGP03CPDS0093	3	-	3	-	-
Length - 6″ Quickseal® at 3″	22	2	INGP03PPDS0092	INGP03CPDS0091	3	1	-	1	1

### Cell Culture | Downstream Intermediates

#### 3. Determine the maximum number of microbiological & process monitoring samples

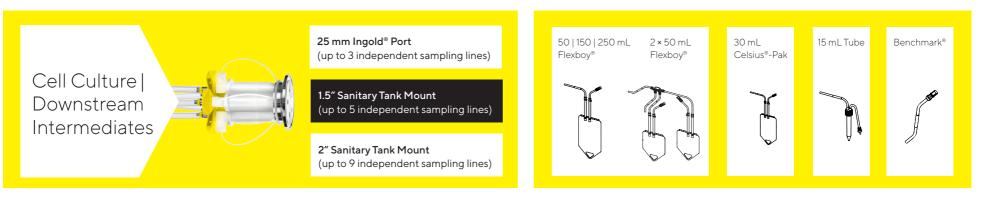


#### Ordering Information (1/2)

Tubing Features	Total Sampling Capacity	(of which) Micro- biological Monitoring	Catalog Number Silicone	Catalog Number TPE	Qty Sample Lines	50 mL Flexboy® Bag	150 mL Flexboy® Bag	250 mL Flexboy® Bag	2 × 50 mL Flexboy <sup>®</sup> Bag	Benchmark <sup>®</sup>	15 mL Centrifuge Tube
	5	5	-	24TC05CPDS0007	5	-	-	4	-	-	1
	5	5	24TC05PPDS0023	-	5	4	-	-	-	-	1
¼″ ID × ¼″ OD	5	5	24TC05PPDS0028	24TC05CPDS0014	5	-	-	5	-	-	-
Length - 6″ Quickseal®	5	5	24TC05PPDS0029	24TC05CPDS0015	5	5	5	-	-	-	-
at 3″	5	5	24TC05PPDS0086	-	5	-	5	-	-	-	-
	10	10	24TC05PPDS0074	24TC05CPDS0076	5	-	-	-	5	-	-
	23	3	24TC04PPDS0004	-	4	2	-	-	-	1	1

### Cell Culture | Downstream Intermediates

#### 3. Determine the maximum number of microbiological & process monitoring samples



#### Ordering Information (2/2)

Tubing Features	Total Sampling Capacity		Catalog Number Silicone	Catalog Number TPE	Qty Sample Lines	30 mL Celsius® -Pak	50 mL Flexboy® Bag	150 mL Flexboy® Bag	250 mL Flexboy® Bag	2 × 50 mL Flexboy® Bag	Benchmark <sup>®</sup>	15 mL Centrifuge Tube
	23	3	-	24TC05CPDS0106	5	1	-	2	-	-	1	1
¼″ ID × ¼″ OD Length - 6″	24	4	24TC05PPDS0022	24TC05CPDS0008	5	-	-	-	4	-	1	-
Quickseal® at 3″	24	4	24TC05PPDS0024	24TC05CPDS0010	5		4	-	-	-	1	-
als	28	8	-	24TC05CPDS0078	5	-	-	-	-	4	1	-

### Cell Culture | Downstream Intermediates

#### 3. Determine the maximum number of microbiological & process monitoring samples



#### Ordering Information (1/2)

Tubing Features	Total Sampling Capacity	(of which) Micro- biological Monitoring	Catalog Number Silicone	Catalog Number TPE	Qty Sample Lines	50 mL Flexboy® Bag	150 mL Flexboy® Bag	250 mL Flexboy® Bag	2 × 50 mL Flexboy® Bag	
	9	9	32TC09PPDS0057	32TC09CPDS0047	9	-	-	8	-	1
¼″ ID × ¼″ OD	9	9	32TC09PPDS0063	32TC09CPDS0053	9	-	-	9	-	-
Length - 6″ Quickseal® at 3″	9	9	32TC09PPDS0065	32TC09CPDS0055	9	9	-	-	-	-
	18	18	32TC09PPDS0064	32TC09CPDS0054	9	-	-	-	9	-

### Cell Culture | Downstream Intermediates

#### 3. Determine the maximum number of microbiological & process monitoring samples



#### Ordering Information (2/2)

Tubing Features	Total Sampling Capacity	(of which) Micro- biological Monitoring	Catalog Number Silicone	Catalog Number TPE	Qty Sample Lines	50 mL Flexboy® Bag	250 mL Flexboy® Bag	2 × 50 mL Flexboy® Bag	Benchmark®
1/8″ ID × 1/4″ OD	28	8	32TC09PPDS0058	32TC09CPDS0048	9	-	8	-	1
Length – 6″	28	8	32TC09PPDS0061	32TC09CPDS0051	9	8	-	-	1
Quickseal® at 3″	36	16	32TC09PPDS0059	32TC09CPDS0049	9	-	-	8	1

# Drug Substance Purification

#### 2. Identify fitting size for the sampling site



#### Downstream Aseptic Sampling Guidelines

Chromatography, Ultrafiltration   Diafiltration	Microbiological	Bioburden and Endotoxin during equipment calibration end of process
	Process Monitoring	Osmolality, Virus   Protein Concentration, critical process parameters
Chemical & Buffer Addition	Microbiological	Bioburden and Endotoxin after any addition
Sterile Filtration	Microbiological	Bioburden prior to any 0.2 µm Filtration
Virus Inactivation   Filtration	Microbiological	Bioburden and Endotoxin at end of process, as necessary
	Process Monitoring	pH, Viral Concentration, critical process parameters

C-Flex<sup>®</sup> is a registered trademark of Saint-Gobain Performance Plastics Corporation. Nalgene<sup>®</sup> is a registered trademark of Nalge Nunc. Ingold<sup>®</sup> is a registered trademark of Mettler-Toledo.

#### **Sampling Line Options**

#### Flexboy®

- Microbiological Sampling
- Process Monitoring Sampling

50 mL Luer-Activated Access on Outlet Tubing with Quickseal®

15 mL Polystrene Centrifuge Tube
Microbiological Sampling
Process Monitoring Sampling

Mycap® Bottle Closure 25 mm Minisart® Vent Filter Tubing with Quickseal® Ideal for Endotoxin or Accurate Volume Sampling

Benchmark<sup>®</sup> ■ Process Monitoring Sampling

Luer-Activated Access Tubing with Quickseal® Up to 20 process monitoring samples



#### Nalgene® 60 mL PETG Bottle Microbiological Sampling

Process Monitoring Sampling

Mycap® Bottle Closure 25 mm Minisart® Vent Filter Tubing with Quickseal®

### Drug Substance Purification

3. Determine the maximum number of microbiological & process monitoring samples



#### Ordering Information

Tubing Features	Total Sampling Capacity	(of which) Micro-biological Monitoring	Catalog Number Silicone	Catalog Number TPE	Qty Sample Lines	60 mL PETG bottle
¼″ ID × ¼″ OD Length − 6″ Quickseal® at 3″	3	3	INGP03PPDS0098	INGP03CPDS0097	3	3

### Drug Substance Purification

#### 3. Determine the maximum number of microbiological & process monitoring samples



#### Ordering Information

Tubing Features	Total Sampling Capacity	(of which) Micro-biological Monitoring	Catalog Number Silicone	Catalog Number TPE	Qty Sample Lines	50 mL Flexboy® Bag	Benchmark <sup>®</sup>	15 mL Centrifuge Tube	60 mL PETG bottle
	5	5	-	24TC05CPDS0006	5	3	-	2	-
%″ ID × ¼″ OD	5	5	24TC05PPDS0027	-	5	-	-	5	-
ength – 6″	5	5	24TC05PPDS0029	24TC05CPDS0015	5	5	-	-	-
Quickseal® at 3″	5	5	24TC05PPDS0032	24TC05CPDS0018	5	-	-	-	5
	24	4	24TC05PPDS0019	24TC05CPDS0005	5	3	1	1	-

### Drug Substance Purification

#### 3. Determine the maximum number of microbiological & process monitoring samples



#### Ordering Information

Tubing Features	Total Sampling Capacity	(of which) Micro-biological Monitoring	Catalog Number Silicone	Catalog Number TPE	Qty Sample Lines	50 mL Flexboy® Bag	Benchmark <sup>®</sup>	15 mL Centrifuge Tube	60 mL PETG bottle
	5	5	32TC05PPDS0042	-	5	3	-	2	-
a" ID × ¼″ OD	9	9	32TC09PPDS0062	32TC09CPDS0052	9	_	-	9	-
ength – 6″	9	9	32TC09PPDS0065	32TC09CPDS0055	9	9	-	-	-
Quickseal® at 3″	9	9	32TC09PPDS0066	32TC09CPDS0056	9	-	-	-	9
	24	4	-	32TC05CPDS0037	5	3	1	1	-

### **Drug Product Formulation**

#### 2. Identify fitting size for the sampling site



#### Formulation, Fill | Finish Aseptic Sampling Guidelines

Formulation	Microbiological	Bioburden and Endotoxin at end of process		
	Process Monitoring	Osmolality, Concentrations pH, Conductivity, Critical process parameters		
Fill   Finish	Microbiological	Bioburden and Endotoxin prior to Fill   Finish		
Sterile Filtration	Microbiological	Bioburden prior to any 0.2 µm Filtration		
Hold   Storage Vessels	Microbiological	Bioburden and Endotoxin after filing & end of hold time		

C-Flex® is a registered trademark of Saint-Gobain Performance Plastics Corporation. Nalgene® is a registered trademark of Nalge Nunc. Ingold® is a registered trademark of Mettler-Toledo.

#### Sampling Line Options

#### Flexboy®

Microbiological Sampling Process Monitoring Sampling

Mycap<sup>®</sup> Bottle Closure 25 mm Minisart® Vent Filter

50 mL Luer-Activated Access on Outlet Tubing with Quickseal®

15 mL Polystrene Centrifuge Tube Microbiological Sampling Process Monitoring Sampling

Mycap<sup>®</sup> Bottle Closure 25 mm Minisart® Vent Filter Tubing with Quickseal® Ideal for Endotoxin or Accurate Volume Sampling

**Benchmark**<sup>®</sup> Process Monitoring Sampling

Luer-Activated Access Tubing with Quickseal® Up to 20 process monitoring samples





#### Nalgene® 60 mL PETG Bottle Microbiological Sampling Process Monitoring Sampling

Tubing with Quickseal®

### **Drug Product Formulation**

3. Determine the maximum number of microbiological & process monitoring samples



#### Ordering Information

Tubing Features	Total Sampling Capacity	(of which) Micro-biological Monitoring	Catalog Number Silicone	Catalog Number TPE	Qty Sample Lines	60 mL PETG bottle
¼″ ID × ¼″ OD Length − 6″ Quickseal® at 3″	3	3	INGP03PPDS0098	INGP03CPDS0097	3	3

### **Drug Product Formulation**

#### 3. Determine the maximum number of microbiological & process monitoring samples

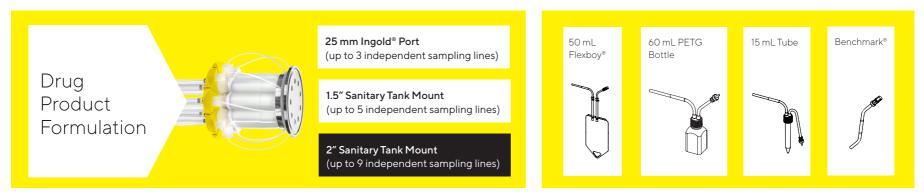


#### Ordering Information

Tubing Features	Total Sampling Capacity	(of which) Micro-biological Monitoring	Catalog Number Silicone	Catalog Number TPE	Qty Sample Lines	50 mL Flexboy® Bag	Benchmark <sup>®</sup>	15 mL Centrifuge Tube	60 mL PETG bottle
	5	5	-	24TC05CPDS0006	5	3	-	2	-
" ID × ¼" OD	5	5	24TC05PPDS0027	_	5	-	-	5	-
ength – 6″	5	5	24TC05PPDS0029	24TC05CPDS0015	5	5	-	-	-
Quickseal® at 3″	5	5	24TC05PPDS0032	24TC05CPDS0018	5	-	-	-	5
	24	4	24TC05PPDS0019	24TC05CPDS0005	5	3	1	1	-

### **Drug Product Formulation**

#### 3. Determine the maximum number of microbiological & process monitoring samples



#### Ordering Information

Tubing Features	Total Sampling Capacity	(of which) Micro-biological Monitoring	Catalog Number Silicone	Catalog Number TPE	Qty Sample Lines	50 mL Flexboy® Bag	Benchmark <sup>®</sup>	15 mL Centrifuge Tube	60 mL PETG bottle
	5	5	32TC05PPDS0042	-	5	3	-	2	-
	9	9	32TC09PPDS0062	32TC09CPDS0052	9	_	-	9	-
¼″ ID × ¼″ OD	9	9	32TC09PPDS0065	32TC09CPDS0055	9	9	-	-	-
Length - 6″ Quickseal® at 3″	9	9	32TC09PPDS0066	32TC09CPDS0056	9	-	-	-	9
	24	4	-	32TC05CPDS0037	5	3	1	1	-
	28	8	32TC09PPDS0083	32TC09CPDS0084	9	7	1	1	-

### Reliable Performance Backed by Precise Manufacturing Controls

#### **Facility Standards and Controls**

The manufacturing and assembly operations adhere to the key principles of cGMP and follow strict SOPs to produce a consistent product suitable for use in the most critical production processes. Quality checks for accuracy, cleanliness and correctness occur throughout the production process. Manufacturing technicians are expertly trained to produce high-quality parts and distinguish between acceptable and not acceptable components.

Raw Material Inventory Room	ISO 8 per ISO14644-1 (Class 100,000)
Manufacturing Cleanroom	ISO 7 per ISO14644-1 (Class 10,000)
Viable Organism Control	End of Batch Line Clearance Weekly Equipment and Surface Cleaning Routine LpH®, Vesphene®, Spor Klenz® Sanitization
Viable Organism Monitoring	Quarterly per Air: less than 100 CFU ISO14698 Surface: less than 25 CFU Wall: less than 5 CFU
Non-Viable Organism Monitoring	Weekly per Criteria 0.5μ/m³ ISO14644-1 5.0μ/m³

Diaphragm & Septa	Polymer Mixing	Manufacture	Benefits
Polymer Selection	& Part Molding	& Assembly	
Specifications	Design Space, Operating	Leak Testing	<ul> <li>Batch to batch</li></ul>
and Controls	Ranges and Controls	& Controls	Consistent
Selected	<ul> <li>Batch-to-Batch</li></ul>	<ul> <li>Strict SOPs</li></ul>	performance
for Intended	material consistency	for Assembly	• Cradle to grave
Application	<ul> <li>100% component</li></ul>	<ul> <li>100%</li> <li>Leak Testing</li> </ul>	traceability from
Elongation	visual inspection		raw material to
Tear Strength Self-Sealing	<ul> <li>Lot control</li> </ul>		device assembly and release

The lot to lot consistent performance of Takeone<sup>®</sup> is assured by cradle to grave traceability of all raw materials, components, assemblers and assembly parameters. Every sampling line of every device is leak-tested confirming the device was assembled correctly and is ready for use in the most demanding aseptic applications.

 $LpH^{\circ}, Vesphene^{\circ}$  and Spor Klenz^{\circ} are registered trademarks of Steris Corporation.



USP Class VI USP <87>   USP <88>	Pass		
TSE-BSE	ADCF		
Endotoxin USP <85>	Pass	< 0.125 EU/mL	
Sub-Visible Particles USP <788>	Pass	< 3 particles/mL > 25 µm <10 particles/mL >10 µm	
Gamma Irradiation ISO11137-2	Pass		

### Technical Data

#### Takeone<sup>®</sup> Specifications

Equipment Interface   Mounting Mechanism	
25 mm port   Ingold® port	up to 3 sampling lines
1.5″ Sanitary TC   Close coupled	up to 5 sampling lines
2″ Sanitary TC   Close coupled	up to 9 sampling lines

Operating Parameters	
Maximum Steam-in-Place Conditions	1 cycle @ 60 mins at 43 psi   3 bar   143.7 °C
SIP cycles after actuation	10 cycles @ 60 mins at 29 psi   2 bar   134 °C
Actuations per Line	40
Temperature Range	-55 °C to 300 °C
Operating Temperature Range	-20 °C to 50 °C (configuration dependent)
Device Burst Pressure	129 psi   8.9 bar before actuation 105 psi   7.3 bar after actuation
Recommended Maximum Operating Pressure	45 psi   3.1 bar at 25 °C (do not overfill or pressurize collection vessels)

Manufacturing					
Manufacturing Environment	ISO®7				
Sterilization Method	Gamma Irradiation (25 kGy – 45 kGy)				
Device Release Criteria	100% Leak-Tested (pressure decay)				

Materials of Contact (Devi	ce Only)
Septum	Platinum-cured Silicone
Equiment Interface	316L Stainless Steel, electropolished (< 15 µin Ra)
2 mm Cannula	316L Stainless Steel, electropolished (< 15 μin Ra)
Tubing Material	Silicone(Pt) or C-Flex® (374)

Regulatory Compliance	
Silicone Elastomer for Closures and Tubing	USP 381   EP 3.1.9   21CFR177.2600
Biocompatibility	USP <88> Class VI
Bacterial Endotoxin	USP <85> (<0.125 EU/mL)
Particulate Matter	USP <788> (< 3 particles/mL > 25 microns; < 10 particles/mL > 10 microns)

#### Sartorius, Your Partner to Innovation

At Sartorius, we strive to provide you with innovative products and technologies, and help you successfully implement these in your complex and quality-critical biomanufacturing processes across the globe. Our customers' problems are the objectives we set to overcome and help pioneer the way, setting standards for single-use products in a reliable and economical way.

# Ordering Information

#### Takeone® PDS | Accessories

Catalog Number	Description	
QSCUTTERSD	Quickseal® Cutter (small diameter)	
QS04CAPSILNT	Quickseal® Silicone caps, ¼″ OD (50/pack)	
ТКОТСНД	Takeone® tab actuator lock (5/pack)	
INGDEPTH01	Takeone <sup>®</sup> 25 mm depth accessory 1 (30 mm Ingold <sup>®</sup> port length)	
INGDEPTH02	Takeone® 25 mm depth accessory 2 (46 mm Ingold® port length)	
INGDEPTH03	Takeone® 25 mm depth accessory 3 (52 mm Ingold® port length)	
INGDEPTH04	Takeone® 25 mm depth accessory 4 (40 mm Ingold® port length)	Ingold® is a registered trademark of Mettler-Tol

#### Tank Fitting: 25 mm Ingold<sup>®</sup> Port

Process Step		(of which) Micro-biological Monitoring	Catalog Number Silicone	Catalog Number TPE	Qty Sample Lines	50 mL Flexboy® Bag	150 mL Flexboy® Bag	Benchmark <sup>®</sup>	15 mL Centrifuge Tube	60 mL PETG Bottle
CC & DI	3	3	-	INGP03CPDS0093	3		3			
DSP   DPF	3	3	INGP03PPDS0098	INGP03CPDS0097	3					3
M & B	22	2	INGP03PPDS0090	INGP03CPDS0089	3	2		1		
CC & DI	22	2	INGP03PPDS0092	INGP03CPDS0091	3	1		1	1	

### Ordering Information

#### Tank Fitting: 1.5" Sanitary TC

Process Step	Total Sampling Capacity	(of which) Micro-biological Monitoring	Catalog Number Silicone	Catalog Number TPE	Qty Sample Lines	30 mL Celsius® -Pak	50 mL Flexboy® Bag	150 mL Flexboy® Bag	250 mL Flexboy® Bag	Bench- mark®	15 mL Centrifuge Tube	60 mL PETG Bottle	Flexboy® Manifold 2 × 50 mL
M & B   CC	5	5	24TC05PPDS0086	-	5			5					
DSP   DPF	5	5	-	24TC05CPDS0006	5		3				2		
CC & DI	5	5	-	24TC05CPDS0007	5				4		1		
CC & DI	5	5	24TC05PPDS0023	-	5		4				1		
DSP   DPF	5	5	24TC05PPDS0027	-	5						5		
CC & DI	5	5	24TC05PPDS0028	24TC05CPDS0014	5				5				
All	5	5	24TC05PPDS0029	24TC05CPDS0015	5		5						
DSP   DPF	5	5	24TC05PPDS0032	24TC05CPDS0018	5							5	
CC & DI	10	10	24TC05PPDS0074	24TC05CPDS0076	5								5
M & B	22	2	24TC03PPDS0002	24TC03CPDS0001	3		2			1			
CC & DI	23	3	24TC04PPDS0004	-	4		2			1	1		
M & B   CC & DI	23	3	-	24TC05CPDS0106	5	1		2		1	1		
DSP   DPF	24	4	24TC05PPDS0019	24TC05CPDS0005	5		3			1	1		
CC & DI	24	4	24TC05PPDS0022	24TC05CPDS0008	5				4	1			
CC & DI	24	4	24TC05PPDS0024	24TC05CPDS0010	5		4			1			
CC & DI	28	8	-	24TC05CPDS0078	5					1			4

# Ordering Information

#### Tank Fitting: 2" Sanitary TC

Process Step	Total Sampling Capacity	(of which) Micro-biological Monitoring	Catalog Number Silicone	Catalog Number TPE	Qty Sample Lines	50 mL Flexboy® Bag	150 mL Flexboy® Bag	250 mL Flexboy® Bag	Benchmark <sup>®</sup>	15 mL Centrifuge Tube	60 mL PETG Bottle	Flexboy® Manifold 2 × 50 mL
DSP   DPF	5	5	32TC05PPDS0042	-	5	3				2		
M & B	5	5	32TC05PPDS0043	32TC05CPDS0039	5	5						
M & B	7	7	32TC07PPDS0088	-	7		7					
CC & DI	9	9	32TC09PPDS0057	32TC09CPDS0047	9			8		1		
DSP   DPF	9	9	32TC09PPDS0062	32TC09CPDS0052	9					9		
CC & DI	9	9	32TC09PPDS0063	32TC09CPDS0053	9			9				
CC & DI   DSP   DP	F 9	9	32TC09PPDS0065	32TC09CPDS0055	9	9						
DSP   DPF	9	9	32TC09PPDS0066	32TC09CPDS0056	9						9	
CC & DI	18	18	32TC09PPDS0064	32TC09CPDS0054	9							9
DSP   DPF	24	4	-	32TC05CPDS0037	5	3			1	1		
M & B   CC & DI	28	8	32TC09PPDS0058	32TC09CPDS0048	9			8	1			
CC & DI	28	8	32TC09PPDS0061	32TC09CPDS0051	9	8			1			
DPF	28	8	32TC09PPDS0083	32TC09CPDS0084	9	7			1	1		
CC & DI	36	16	32TC09PPDS0059	32TC09CPDS0049	9				1			8

#### Germany

#### USA

August-Spindler-Strasse 11 37079 Goettingen Phone +49 551 308 0

Sartorius Stedim Biotech GmbH Sartorius Stedim North America Inc. 565 Johnson Avenue Bohemia, NY 11716 Toll-Free +1 800 368 7178

🕀 For further contacts, visit www.sartorius.com

Specifications subject to change without notice. Copyright Sartorius Stedim Biotech GmbH. Publication No.: SP-1511-e Status: 07 | 27 | 2021